Contract <u>M-Series Clutch Dual Shade Options:</u>

Mariak

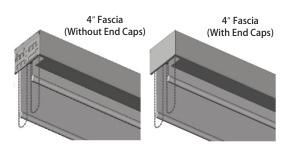
M-Series Clutch Dual Shade Without Fascia:

IN Series Clutter Dual Si	iade Without i ascia.		
This Roller Shade allows installat	on of a Sunscreen fabric shade and a blackout shade o	na	0
	ig both light filtering and room darkening. The compa		
	es to fit in a smaller room projection than two individu	ally	
installed shades on the same win	dow.		<u>(2 22 2) (2 28</u>
Bracket Dimensions:	4 1/2" x 4 1/2"		0 0 0 0 0
Control Option:	Both Front & Back Shades with Left Side Controls	4	0 0
	Both Front & Back Shades with Right Side Controls		
Clutch:	Available for use with 1 1/2" clutch mechanism only.		
Color:	Available in White only		
Minimum Width:	8"		
Maximum Width:	96″		0 🗘 0
Minimum Height:	8"		
Maximum Height:	96″		
Maximum neight.	90		

M-Series Clutch Dual Shade With 4" and 7 1/2" Square Fascia:

For applications where both Sunscreen and Room Darkening shades are required, the 4" and 7 1/2" Square Aluminum Fascia Valances offer a solution. These "L"-shaped aluminum extrusions cover the front and bottom of the front-most Roller Shade. These valance accessories lock to their brackets by means of snap-in fittings. The front roller is concealed behind the valance and the bottom of the shade drops from the back of the valance when lowered.

Roll:	Available for regular roll only	
Color:	Alabaster, Black, Bronze, Clear Anodized & White	
Mount:	Inside or Outside	
Clutch:	M16 (4")	
	Sunscreen Shade (Front) M24 & Room Darkening Shade (Back) (7 1/2")	
Control:	Right/Right or Left/Left Chain Controls	
Minimum Width:	18″	
Maximum Width:	240″	
Bracket Dimensions:	4" Height x 5 3/4" Depth; 7 1/2" Height x 5 3/4" Depth	



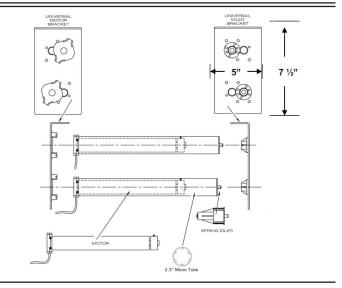
Motorized Dual Shade Options:

Motorized Dual Shade Without Fascia:

Typically installed into a pocket built into the ceiling.

Bracket Dimensions:	7 1/2" Height x 5" Depth
Shade Dimensions:	
Minimum Width:	18″

Minimum Width:	
Maximum Width:	
Minimum Height:	
Maximum Height:	

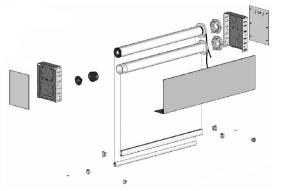


Motorized Dual Shade With 4" and 7 1/2" Square Fascia:

160' 18" 192'

This type of Roller Shade allows installation of a Sunscreen shade and a room darkening shade on a single mounting bracket providing both light filtering and light blocking. The compact design of this bracket permits two shades to fit in a smaller room projection than two individually installed shades on the same window.

Available for regular roll only Roll: White, Bronze, & Clear Anodized Color: Inside or Outside Mount: DC (4" Fascia), AC or DC (7 1/2" Fascia) Motors: Minimum Width: 18" (4" Fascia), 36" (7 1/2" Fascia) Maximum Width: 96" (4" Fascia), 126" (7 1/2" Fascia) **Minimum Height:** 18" (4" Fascia), 24" (7 1/2" Fascia) 96" (4" Fascia), 192" (7 1/2" Fascia) Maximum Height:



0

0 0 0